CYSPEED

SPINDLE TECHNOLOGY



COMPONENTS PERFECTION.



Spindle Technology - tailor made



The CYTEC motor spindles of the type CYSPEED comprise in a modular construction kit high speed versions for the machining of aluminum, composites or plastics up to high torque versions for powerful machining of cast iron and steel.

CYSPEED motor spindles are characterized by a particularly compact design. When integrated into milling heads of the CYMILL and CYMILL HD series, the motor cooling system seals directly to the head housing, thus saving valuable installation space and weight. This benefits the achievable dynamics of the machines in which the CYSPEED spindles are used. By optimizing the flow conditions, modern CYSPEED spindles have a particularly stable thermal behavior. Depending on the requirement profile, the spindles are equipped with asynchronous or synchronous motors with high power and torque density. As a supplement for particularly heavy-duty cutting operations, the CSG versions are available with integrated switchable planetary gears. The patented CYTEC clamping technology with self-locking mechanism is used throughout as the tool clamping system. This ensures a high level of safety even during heavy machining and guarantees high clamping forces even after long periods of use. There is no drop in clamping force due to wear. For monitoring the clamping status, CYTEC optionally supplies the in-house developed CYCON K11 electronics or monitoring with analog sensor. In addition, the motor spindles are equipped with extensive current, temperature, vibration and speed sensors for condition and process monitoring. The media supply for the hydromechanical clamping system as well as for the process cooling (optionally with cooling lubricant, oil-air mixture or air) is provided by CYTEC rotary unions integrated in the spindle shaft. In addition to a durable design, this technology also allows particularly compact length dimensions, which benefit the pivot length in particular for swivel heads.



CYTEC Zylindertechnik GmbH is a system partner for mechanical engineering with technical knowhow and creativity.

CYTEC has established itself on the market as a developer and producer of machine tool components: in the beginning there was the innovative positive locking clamping system; from then on the development ran rapidly up to the single and multi-axis milling head with highly dynamic, patented direct drive, which meets the highest technical requirements. The great vertical range of manufacture and flexibility are a guarantee for high product quality and special compactness under the motto "Strongest of its kind".

SPINDLE COMPONENTS

The modular system at a glance

· Asynchronous/synchronous motors, depending on with high torque or high speed, can be combined with all established control systems

· Tool holders standard HSK, optionally SK or Capto

· Option: Clamping spindle for mill-/turn operation (> page 8)

• Option. Planetary gearing (> page 9)

· Automatic hydromechanical tool clamping system eith positive lock (> page 6)



- · High-performance hybrid bearings for speeds up to 24,000 min⁻¹
- For maximum rigidity
- For best machining results
- Optimized bearing spacing
- · Hydrostatic preload

- · Comprehensive media supply for the cooling stator, rotor, bearing and rotary union cooling circuits.
- External coolant supply for effective workpiece cooling
- Option: minimum quantity cooling lubrication
- Δ ZERO cooling housing
- 30% more cooling performance than ordinary
- Homogenous Temperature gradient (> page 5)
- Complete integrated process monitoring:
- High-resolution incremental encoders for speed and position measurement
- Full control of temperature behavior over the entire speed range
- · Optimal temperature compensation
- · Minimized spindle expansion
- Effective heat dissipation even in complex machining processes
- · Speed monitoring with MiniCoder
- · Control of the clamping cycle/tool position/vibration
- with analog sensor (inductive)



with microcontroller CyCon K11 (volumetric)



SPINDLE COMPONENTS

∆Zero Cooling enclosure:

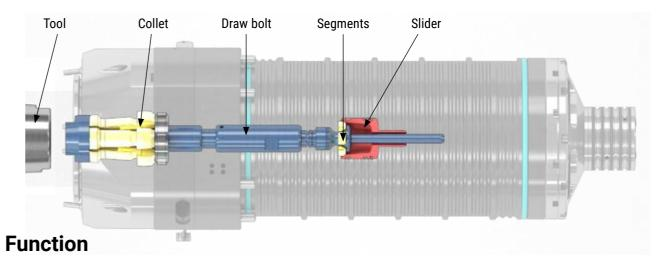
- 30% more cooling capacity than conventional systems
- Homogeneous temperature gradient
- Full control of temperature behavior over the entire speed range
- Optimal temperature compensation
- Minimized spindle expansion
- Effective heat dissipation even with complex complex machining processes



The tool clamping system:

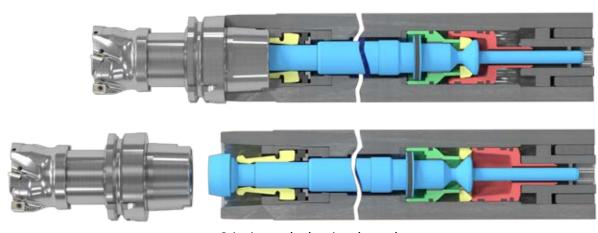
- 100% failsafe
- 5 million clamping cycles
- Highest clamping forces in smallest space
- · Self locking in clamped position





The clamping system for clamping the tool is actuated hydraulically. The tool is retracted and positively locked via clamping slides, locking segments, draw bolt and collets.

The wedge principle provides a clamping force transmission with force amplification. This is maintained purely mechanically, without further hydraulic actuation. The connection is released and unlocked via the release connection.



Gripping and releasing the tool

SPINDLE COMPONENTS


Option turning/milling spindle with Hirth serration:

- For efficient turning operations
- Positive clamping of the spindle shaft
- Maximum torque input to the tool tip
- Automatic actuation



Planetary gear option:

- · Allows for heavy-duty rough machining
- Triples the base torque of the spindle motor
- Gear shifting: Coarse and fine chip removal in one clamping

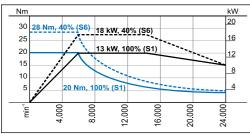


TECHNICAL DATA





Series:	CS-13-135-A	CS-26-135-S
Power S1/S6:	13/18 kW	26/34 kW
Nom. speed:	6,000 min ⁻¹	8,000 min ⁻¹
Torque S1/S6:	20/28 Nm	31/40 Nm
Speed max.:	24,000 min ⁻¹	15,000 min ⁻¹
Tool system:	HSK-A63	HSK-A63



Vm					kW
			34 kV	V, 40% (S6)	35
50	Nm, 40% (S	en	26 k	W, 100% (S	30
40			100	er, 10070 (c	- 25
30	Nm, 100% (SIL			20
	100		1.0		15
20	1			****	10
10	<i>:/</i>				5
A 25.					
-E	000	8	000	12.000	5.000
E	2	9000	2	9	





Series:	CS-40-160-S
Power S1/S6:	40/51 kW
Nom. speed:	5.700 min ⁻¹
Torque S1/S6:	67/85 Nm
Speed max.:	24,000 min ⁻¹
Tool system:	HSK-A63

CS-45-160-S

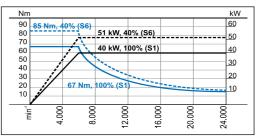
45/54 kW

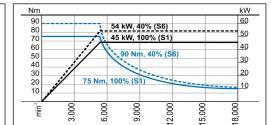
5.700 min⁻¹

75/90 Nm

18,000 min⁻¹

HSK-A63









20/26 kW 6,000 min⁻¹ 33/42 Nm 20,000 min⁻¹ HSK-A63

Series:	CS-18-135-S	
Power S1/S6:	18/23 kW	
Nom. speed:	3,000 min ⁻¹	
Torque S1/S6:	56/72 Nm	
Speed max.:	18,000 min ⁻¹	
Tool system:	HSK-A63	

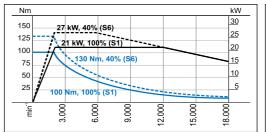
Nm							kW
80	72 Nm, 4	0% (\$6)					30
70	72 1011, 4		kW, 40%	(S6)	-		25
60 50			kW, 100				20
40	- //	1	жи, тоо	,, (0.)			<u>15</u>
30	-:/-		*****				10
20	// 56	Nm, 100	% (S1)	*****			5
10	1						_
min -	3,000	000.9	000.6		9	8	8
₽	3.0	0.9	06		12.000	15.000	18.000
						-	

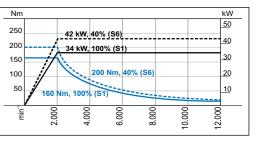
Vm 45					kW 30
40	,	26	kW, 40% (S	56)	
35		\			<u></u> 25
30		20	kW, 100%	(S1)	20
25	- 7/	1.			15
20	<i>:/</i>		40 N	400/ (00)	
15	:/		42 NII	ı, 40% (S6)	10
10	/	33 Nm, 10	00/ (04)		5
5		33 NIII, 10	10% (31)		
<u> </u>					
- uim	4.000	8.000	12.000	16.000	20.000
_	4.	<u>∞</u>	~	9	ö





Series:	CS-21-180-A	CS-34-180-S
Power S1/S6:	21/27 kW	34/42 kW
Nom. speed:	2,000 min ⁻¹	2,000 min ⁻¹
Torque S1/S6:	100/130 Nm	160/200 Nm
Speed max.:	18,000 min ⁻¹	12,000 min ⁻¹
Tool system:	HSK-A63	HSK-A100





TECHNICAL DATA





Series:	CS-40-180-S
Power S1/S6:	40/51 kW
Nom. speed:	5,700 min ⁻¹
Torque S1/S6:	67/85 Nm
Speed max.:	24,000 min ⁻¹
Tool system:	HSK-A63

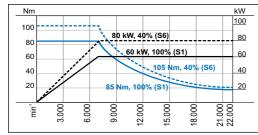


Nm								kW
90								60
75			51	kW, 40	% (S6)		,	50
60			40 k	W, 100	% (S1)		_`\	40
45			<u>`</u> ,				1,	30
30	<i>:</i> //		_	8	5 Nm, 4	0% (S6)	20
15	<i>:/</i> _	6	7 Nm. 1	100% (5	31)			10
ø				'	1			
mi.	3.000	000.9	9.000	12.000	15.000	18.000	21.000	24.000
_	က်	9	6	12.	15.	18.	21.	24.

Nm					kW
280	53 kW,	40% (S6)			50
240	-/ 42 kW,	100% (S1)			40
200	'/ ``				—F
160	/ \```	253 Nm, 40	% (S6)	-	30
120			70 (00)		20
40					10
/	201 Nm, 1	00% (S1)			
min.	2.000	6.000	8.000	10.000	12.000
-	0.2	9.0	8.0	10.0	12.0



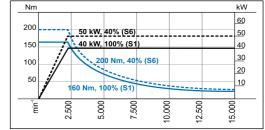


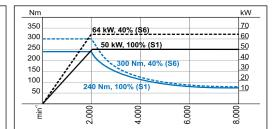






CS-40-200-S	CS-/CST 50-200-S
40/50 kW	50/64 kW
2,400 min ⁻¹	2,000 min ⁻¹
160/200 Nm	240/300 Nm
15,000 min ⁻¹	8,000 min ⁻¹
HSK-A100	HSK-A/T100
	40/50 kW 2,400 min ⁻¹ 160/200 Nm 15,000 min ⁻¹

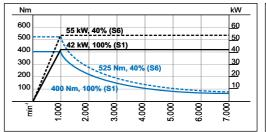


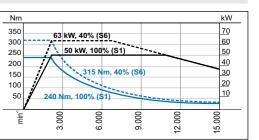






Series:	CS/CST-42-238-S	CS-50-238-A
Power S1/S6:	42/55 kW	50/63 kW
Nom. speed:	1,000 min ⁻¹	2,000 min ⁻¹
Torque S1/S6:	400/525 Nm	248/315 Nm
Speed max.:	7,000 min ⁻¹	15,000 min ⁻¹
Tool system:	HSK-A/T100	HSK-A100





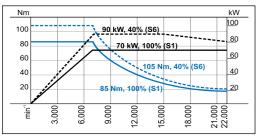
TECHNICAL DATA

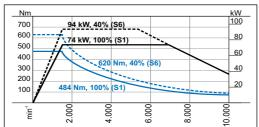
REFURBISH CONCEPT





Series:	CS-70-238-S	CS-74-260-A
Power S1/S6:	70/90 kW	74/94 kW
Nom. speed:	8,000 min ⁻¹	1,600 min ⁻¹
Torque S1/S6:	85/105 Nm	484/620 Nm
Speed max.:	22,000 min ⁻¹	10,000 min ⁻¹
Tool system:	HSK-A63	HSK-A100 / SK-50
	Nm	Nm 700 94 kW, 40% (S6) 600

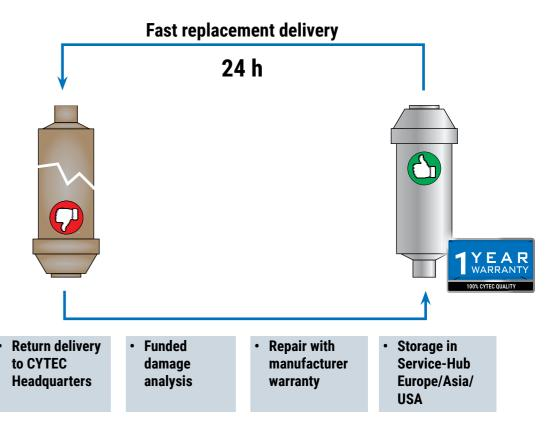




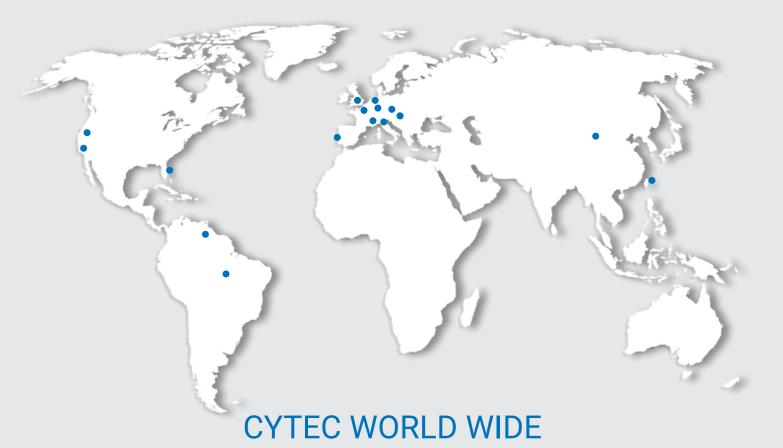


Series:	CSG-76-300-S	
Power S1/S6:	76/95 kW	
Nom. speed:	1,800 min ⁻¹ (i=1) / 600 min-1 (i=3)	
Torque S1/S6:	400/504 Nm (i=1) / 1,200/1,512 Nm (i=3)	
Speed max.:	6,000 min ⁻¹	
Tool system:	HSK-A100	
	Nm	





- We have **completely overhauled spindles** in our warehouse ready for exchange
- These spindles are available in Europe, Asia and USA by express delivery within
 24 hours
- Machine downtimes are avoided or reduced to a minimum
- We give 1 year warranty on all exchange spindles
- We charge the residual value of the returned spindle(s) at fair prices



Sales & Services, Home Address and Subsidiaries:

Jülich, Germany | Pliezhausen, Germany | Oldham, Great Britain Le Vésinet, France | Leiria, Portugal | Milano, Italy | Liberec, Czech Republic Schwarzenburg, Switzerland | Donaújváros, Hungary | Port Saint Lucie, USA Anaheim, USA | Aragua, Venezuela | Indianópolis, Brazil Shenyang City, China | Taichung City, Taiwan



CYTEC Zylindertechnik GmbH

Steffensrott 1 • D-52428 Jülich

Tel.: (+49) 2461 / 6808-0 • Fax: (+49) 2461 / 6808-758

E-mail: info@CYTEC.de • http://www.CYTEC.de • www.CYTEC.blog



CySpeed_01 | 08/2022 | english
We reserve the right to make technical modifications. The components/ machines shown here
may include options, accessories and control variants.